METRO 120ERV ENERGY RECOVERY VENTILATOR

BRINGING COMPACT TO A WHOLE NEW LEVEL

- Designed for high-rise condos, apartments and townhomes with limited mechanical space
- Low profile, fits in bulkhead and drop ceilings, slim height 9.75 in.
- 50-130 CFM operational range
- 3 High speed selections
- Brackets included for easy install
- No drains required
- Fan Defrost
- Removable motor and electronic assembly for easy maintenance and service
- Swing open e-box cover for quick access to circuit board and DIP switches
- · Convenient hinged door no screws

ENGINEERING DATA:

TOTAL RECOVERY ERV CORE

Cross-flow energy recover core transfers heat and water vapor between two airstreams. It is easily removed for cleaning or service.

MOTORS AND BLOWERS

Each airstream has an independent centrifugal blower with multiple fan speed operation.

FILTERS

Washable MERV-6 air filters in exhaust and supply airstreams. Upgrade to MERV-13 option available.

MOUNTING

Mounting brackets supplied.

DEFROST

Supply air shuts off to defrost core with warm exhaust air at high speed. Drains not required.

CASE

20 gauge prepainted galvanized steel for superior corrosion resistance, insulated to prevent exterior condensation.

INSTALLER SELECTABLE HIGH SPEED SETTINGS

Adjustable DIP switches are located on the circuit board, Hi3 is the factory setting. Refer to the installation manual for adjustment instructions.

ELECTRONICS

Main control can be wall mounted in a central location. 3 wire 20 gauge (min.) 100 ft. length (max.)

OPTION FEATURES

Hardwired and mirrored configurations available.

See manual for details.

OPTIONAL ACCESSORIES:

Dual Hood 99-190 99-194

Weather Hood 99-185 99-186 99-187



TechGrille 99-EAG4 99-EAG5 99-EAG6 99-EAG8



Terminator Fitting 99-TM4 99-TM5



LIFEBREATH DXPL-03 FEATURES

5 speed fan operation on each mode	✓
2 speed fan operation (Low/High)	✓
Continuous low speed fan operation	✓
Humidity control through adjustable Dehumidistat	✓
Large digital LCD screen	✓
Continuous Ventilation	✓
Continuous Recirculation	✓
20 ON/40 OFF	✓
10 ON/50 OFF	✓
20 ON/40 Recirculation	✓
20/40/60 min. High speed override button	✓
Compatible with 99-DETO2 Wireless Timer	✓
3 wire connection	✓

^{*}Recirculation features not available on fan defrost models.

TIMER OPTIONS

99-DET01 - 20/40/60 Minute Timer

Initiates high speed ventilation for 20, 40 or 60 minutes. 3 wire connection.

99-DETO2 - 20/40/60 Minute Timer

Initiates high speed ventilation for 20, 40 or 60 minutes. Wirelessly connects to main control for ease of installation. 40 ft approximate range.

99-RXO2 - Wireless Repeater

Extends range of 99-DETO2 Wireless Timers. Plugs into 120V power outlet. Wirelessly connects to main control and 99-DETO2. Install at halfway point between timer and main wall control if timer is out of range.







99-DET01







)2 99-RXO2



METRO 120ERV ENERGY RECOVERY VENTILATOR



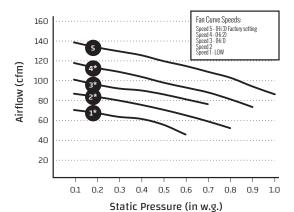
PERFORMANCE

IN. W.G. (PA)	0.2 (50) CFM (L/s)	0.3 (75) CFM (L/s)	0.4 (100) CFM (L/s)	0.5 (125) CFM (L/s)	0.6 (150) CFM (L/s)	0.7 (175) CFM (L/s)	0.8 (200) CFM (L/s)	0.9 (225) CFM (L/s)
Net Supply Airflow	133 (63)	129 (61)	125 (59)	119 (56)	114 (54)	108 (51)	102 (48)	93 (44)
Gross Supply Airflow	136 (64)	131 (62)	127 (60)	121 (57)	117 (55)	110 (52)	102 (48)	93 (44)
Gross Exhaust Airflow	133 (63)	129 (61)	125 (59)	121 (57)	114 (54)	110 (52)	104 (49)	95 (45)

ELECTRICAL SPECIFICATIONS				
120				
60				
154				
1.4				

*Sensible Effectiveness (ASE) @ 49 CFM (23 L/s)	32°F (0°C)	83%
*Sensible Efficiency (SRE) @ 64 CFM (30 L/s)	32°F (0°C)	71%
Sensible Efficiency (SRE) @ 49 CFM (23 L/s)	32°F (0°C)	69%
Total Efficiency (TRE) @ 49 CFM (23 L/s)	95°F (35°C)	45%





WEIGHT: **34 LBS (15.5 KG)**

SHIPPING WEIGHT: **36 LBS (16 KG)**

NOTE:

Front clearance of 25 in. (635 mm) is recommended for servicing unit. All ducts use 5 in. (125 mm) round collars.

MERV 13 Upgrade: 65-193-6R

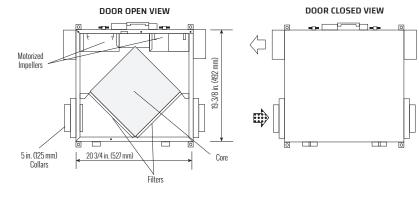
C Us

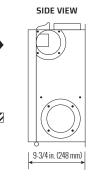






DIMENSIONS





Standard Airflow:

Fresh Air from Outside

Stale Air from Inside

Fresh Air to Inside

Mirrored Airflow:

Fresh Air to Inside

Stale Air from Inside

Fresh Air from Outside

Stale Air to Outside

Date: _____

Project:_____ Qty: ____

Engineer:____

Control: _____

Contractor:

Supplier:

Quote#: _____

Submitted By: ______ Timer Qty: _____

WARRANTY

Units carry a 5 year warranty on the enthalpic (ERV) core and a 5 year replacement parts warranty.

All units conform to CSA and UL standards



METRO 120 ERV - 1223

Tag: _

www.lifebreath.com