MAX XTR-FID ENERGY RECOVERY VENTILATOR



THE NEXT GENERATION OF COMPACT DESIGN & EFFICIENCY

- Designed for high-rise condos, apartments and townhomes with limited mechanical space
- Low profile, fits in bulkhead and drop ceilings, slim height 10"
- · Ceiling or wall mount
- Flexible CFM operational range
- · Brackets included for easy installation
- · No drains required
- Swing open e-box cover for quick access to circuit board and DIP switches
- · Convenient hinged door no screws

ENGINEERING DATA:

AUTO BALANCE

DXPLO3 control allows airflow to be selected for both supply and exhaust air streams. Live air pressure measurements enable automatic and continuous adjustment of fan speeds to ensure constant user selected airflow.

FAULT INDICATION DISPLAY (FID)

Title 24 Compliant. A FID enabled HRV or ERV is capable of displaying error codes for certain types of faults which impact operation of the system.

TOTAL RECOVERY CORE

Cross-flow energy recover core transfers heat and water vapor between two airstreams. Easily removed for cleaning or service.

MOTORS AND BLOWERS

Each airstream has an independent EC motorized impeller with multiple fan speed operation.

MERV 6 FILTERS

Washable air filters in exhaust and supply airstreams. Upgrade to MERV 13 option available.

MOUNTING

Mounting brackets supplied for ceiling or wall installation.

FROST PREVENTION

Temperature sensor activated, periodically shuts down supply motor. Drains not requried.

CASE

20 gauge prepainted galvanized steel for superior corrosion resistance, insulated to prevent exterior condensation.

OPTION FEATURES

Hardwired and mirrored configurations are available.

See manual for details.

OPTIONAL ACCESSORIES:

TechGrille 99-EAG4 99-EAG5 99-EAG6 99-EAG8



Terminator Fitting 99-TM4 99-TM5



Wireless 20/40/60 Min Timer 99-DET02 **Dual Hood** 99-190



Weather Hoods 99-185

LIFEBREATH DXPL-03 FEATURES

5 speed fan operation on each mode	✓
2 speed fan operation (Low/High)	✓
Continuous low speed fan operation	✓
Humidity control through adjustable Dehumidistat	✓
Large digital LCD screen	✓
Continuous Ventilation	✓
Continuous Recirculation	✓
20 ON/40 OFF	✓
10 ON/50 OFF	✓
20 ON/40 Recirculation	✓
20/40/60 min. High speed override button	✓
Compatible with 99-DETO2 Wireless Timer	✓
3 wire connection	✓
Auto Balance	✓
Fault Indication Display	✓

TIMER OPTIONS

99-DETO1 - 20/40/60 Minute Timer Initiates high speed ventilation for 20, 40 or 60 minutes. 3 wire connection.

99-DETO2 - 20/40/60 Minute Timer

Initiates high speed ventilation for 20, 40 or 60 minutes. Wirelessly connects to main control for ease of installation. 40 ft approximate range.

99-RXO2 - Wireless Repeater

Extends range of 99-DETO2 Wireless Timers. Plugs into 120V power outlet. Wirelessly connects to main control and 99-DETO2. Install at halfway point between timer and main wall control if timer is out of range.



99-DXPLO3



99-DET02



99-DET01



MAX XTR-FID ENERGY RECOVERY VENTILATOR

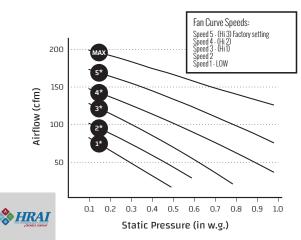


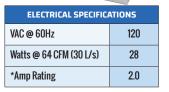


IN. W.G. (PA)	0.2 (50) CFM (L/s)	0.3 (75) CFM (L/s)	0.4 (100) CFM (L/s)	0.5 (125) CFM (L/s)	0.6 (150) CFM (L/s)	0.7 (175) CFM (L/s)	0.8 (200) CFM (L/s)	0.9 (225) CFM (L/s)
Net Supply Airflow	191 (90)	184 (87)	176 (83)	167 (79)	159 (75)	150 (71)	140 (66)	133 (63)
Gross Supply Airflow	193 (91)	186 (88)	178 (84)	170 (80)	159 (75)	150 (71)	142 (67)	133 (63)
Gross Exhaust Airflow	201 (95)	193 (91)	184 (87)	176 (83)	167 (79)	159 (75)	148 (70)	140 (66)

* Sensible Efficiency (ASE) @ 64 CFM (30 L/s)	32°F (0°C)	88%
Sensible Efficiency (SRE) @ 64 CFM (30 L/s)	32°F (0°C)	84%
Sensible Efficiency (SRE) @ 72 CFM (34 L/s)	-13°F (-25°C)	62%
Total Efficiency (TRE) @ 64 CFM (30 L/s)	95°F (35°C)	60%

^{*} Not an HVI certified data point





LIFEBREATH

WEIGHT: 42 LBS (19 KG)

SHIPPING WEIGHT: 44 LBS (20 KG)

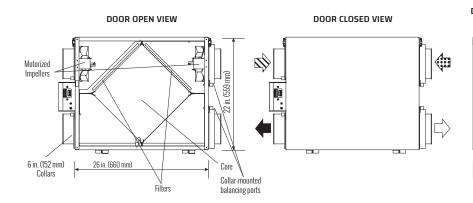
NOTE:

Front clearance of 22 in. (559 mm) is recommended for servicing unit. All ducts use 6 in. (152 mm) round collars.

MERV 13 Upgrade: 65-195-6R



DIMENSIONS



Standard Airflow: DOOR CLOSED SIDE VIEW

10 in. (254 mm)

- Stale Air to Outside
- Fresh Air from Outside
- 🔊 Stale Air from Inside
- Fresh Air to Inside

Mirrored Airflow:

- Fresh Air to Inside
- Stale Air from Inside
- Fresh Air from Outside
- Stale Air to Outside

Date:	Contractor:
Tag:	Supplier:
Project: Qty:	Quote#:
Engineer:	Submitted By:
Control:	Timer: Timer Qty:

WARRANTY

Units carry a 5 year warranty on the enthalpic (ERV) core and a 5 year replacement parts warranty.

All units conform to CSA and UL standards

